ORIGINAL ARTICLE

Notburga Gierlinger · Dominique Jacques · Michael Grabner · Rupert Wimmer · Manfred Schwanninger · Philippe Rozenberg · Luc E. Pâques

Colour of larch heartwood and relationships to extractives and brown-rot decay resistance

Received: 6 March 2003 / Accepted: 18 July 2003 / Published online: 16 August 2003 © Springer-Verlag 2003

Abstract Larch heartwood is appreciated for its good mechanical properties, its colour and its texture, and it is often used outdoors because of its natural durability (decay resistance). In this study the colour of larch heartwood was studied in relation to extractives and decay resistance, with the aim to estimate durability of larch heartwood from its colour. On a total of 293 trees colour in the CIE L*a*b* space (L* lightness, a* red/green axis, b* yellow/blue axis), extractives content (acetone and hot-water extractives, amount of phenolics) and the brown-rot decay resistance were determined. For calculating the relative decay resistance (x), mass loss after inoculation for 16 weeks with two fungi [Coniophora puteana (Schum.ex.Fr.) Karst., Poria placenta (Fr.) Cke, European standard EN 113] of larch heartwood samples was compared to Scots pine (Pinus sylvestris L) sapwood reference samples (EN 350-1). Different species [Japanese larch (Larix kaempferi Lamb.), Hybrid larch (Larix deciduax L. kaempferi) and European larch (L. decidua

N. Gierlinger () · M. Grabner · R. Wimmer Institute of Botany, BOKU—University of Natural Resources and Applied Life Sciences Vienna, Gregor Mendel Strasse 33, 1180 Vienna, Austria e-mail: ngierlin@edvl.boku.ac.at Tel.: +43-1-476543197 Fax: +43-1-476543180

D. Jacques

Centre de Recherche de la Nature des Forêts et du Bois, Avenue Maréchal Juin 23, 5030 Gembloux, France

M. Schwanninger Institute of Chemistry, BOKU—University of Natural Resources and Applied Life Sciences Vienna, Muthgasse 18, 1190 Vienna, Austria

P. Rozenberg · L. E. Pâques
INRA,
Unité d'Amélioration de Génétique et de Physiologie des Arbres forestiers,
45166 Olivet Cedex, France Mill.)], provenances and age classes (38-year, >150-year) were included. Japanese larch heartwood turned out to be significantly more reddish (higher a*-values) compared to the European larch provenances. Reddishness of the hybrids was intermediate. The red hue (+a*) was strongly correlated with the amount of phenols (r=0.84) and decay resistance (r=0.63) and therefore suitable for prediction of both parameters. The results suggest that colour measurements of larch heartwood could be of benefit in tree breeding programs and for an optimised utilization of larch timber.

Keywords Larix sp. \cdot Phenols \cdot Natural durability \cdot Relative decay resistance \cdot CIE L*a*b*

Introduction

The genus *Larix* encompasses ten species that are widely distributed across the cooler regions of the northern hemisphere. In Europe the natural habitat of Larix decidua Mill. (European larch) is scattered and there are various geographic races (subspecies) and ecotypes, which exhibit marked differences in growth rates and other tree characteristics (Schober 1985). Larch (Larix sp.) is much appreciated for its mechanical properties, its colour and texture, and its natural durability (Knuchel 1954). Its strength and resistance to decay make it well suited to use as floor planking, building skids, pilings, posts and poles. Natural durability, or alternatively decay resistance, is defined as the ability of wood to resist biological degradation. It is generally low in the sapwood and high in the heartwood of some species (Eaton and Hale 1993). Heartwood formation is associated with cell death, the disappearance of storage material and an increase in extractive content (Bamber 1976). Heartwood extractives comprise terpenoids, tropolones, flavonoids, stilbenes, and other aromatic compounds (Scheffer and Cowling 1966). The significance of heartwood extractives for natural durability was demonstrated by Hawley et al. (1924), and has been repeatedly discussed in the literature

Table 1 Description of the samples and sites: name (corresponding to origin or provenance and the country of the site; *F* France, *GB* Great Britain, *D* Germany, *B* Belgium, *A_nat* natural stand in Austria, *F_nat* natural stand in France), average tree age (age), number of trees (N), and species. The old slow grown trees from natural stands are shaded in grey

Name (origin-sit	e)		Age	Ν	Species		
Ina-F			38	20	Japanese		
Hybrid-F			38	29	Hybrid		
Hybrid-GB			39	36	2		
Ruda-D			38	29	European		
Ruda-F			38	20			
Ruda-B			38	20			
Zabreh-F			38	19			
Zabreh-B			38	20			
Blizyn-D			38	20			
Langau-B			38	20			
Montgenevre-F			38	18			
Langau-A_nat			160	26	European		
Country	site	Latitude and longitue	Latitude and longitude				
GB	Clanna	51°43′N, 2°35′W			90		
F	Coat an Noz	48°31′N, 3°25′W			200		
В	Na-ssogne	50°05′N, 5°20′E			320		
D	Elm	52°00′N, 10°03′E			205		
A_nat	Langau	47°49′N, 15°10′E			1050		
F_nat	Mont-genevre	44°56′N, 6°44′E			1800		

(e.g. Rudman 1963; Celimene et al. 1999; DeBell et al. 1997; Schultz et al. 1990, 1995). Toxic extractive compounds are recognized to be the most important factor (Hillis 1987) and in some durable species even low-toxic extractives may contribute synergistically to high durability (Schultz and Nicholas 2000). Besides the spatial distribution of extractives at the cellular level, impregnated in the cell walls or just in the cell lumina, wood structure itself may be of importance (Hillis 1971; Kleist and Schmitt 1999).

The colour of wood depends on chemical components interacting with light, i.e. the presence or absence of extractives (Hon and Minemura 2001). Consequently, wood colour has been related to the amount of extractives, to wood decay resistance and to wood density (Hiller et al. 1972; Nelson and Heather 1972; Wilcox and Piirto 1976).

Brown-rot decay resistance of larch (*Larix* sp.) heartwood is described as highly variable, ranging from non durable to moderately durable (class 5 to 3, EN 350-2) (Viitanen et al. 1997; Morrell and Freitag 1995; Srinivasan et al. 1999; Nilsson 1997; Jacques et al. 2002). Furthermore, for the amount of heartwood extractives, a huge variability within and between trees, across sites, species, provenances and tree age has been observed (Gierlinger et al. 2002b; Dix and Roffael 1994; Coté et al. 1966). A strong relationship between extractives content and brown-rot decay resistance has been shown (Gierlinger et al. 2002a; Windeisen et al. 2002).

Information on variation of wood colour of larch is very scarce, Simak (1957) giving some data for Slovak larches. The relationship between colour and heartwood extractives and natural durability is not known for larch wood. We hypothesize that heartwood colour in larch may be related to both and therefore could become an easy to measure indicator for extractives content and decay resistance.

Materials and methods

Material

A total of 293 larch trees grown in four plantation sites and in two natural stands were included in this investigation (Table 1). Some of the trees were from an IUFRO provenance trial in Belgium, Germany and France, with selected European larch (*Larix decidua* Mill.) provenances from the Alps (Montgenèvre, Langau), from the Sudetan mountains (Ruda, Zabreh), and from Poland (Blizyn) (Table 1). In addition, one Japanese larch (*Larix kaempferi*) origin (Ina) and two hybrids ($L \times eurolepis$) were included as well. In summary, 13 different groups of larch wood were analyzed (Table 1).

Sample preparation

From each tree, a 2-m long log was cut at breast height upwards, which was further sawn to disks and boards. For colour measurements and chemical analysis clear samples were prepared from the entire heartwood. Samples were dried at 50°C and ground with a cutting mill (Retsch, SM1) to pass a 200 μ m screen (wood meal) and the fraction below 100 μ m (wood powder) was separated with an analytical sieving apparatus (Retsch, AS 200 basic). For wood decay tests a set of 24 samples was prepared from each tree, half taken from the inner and half from the outer part of the heartwood. Samples (50×25×15 mm) were planed and placed in a standard climate chamber to equalise at 12% wood moisture content prior to fungal inoculation. Sixteen samples were submitted to wood decay tests and 8 were used as standards to calculate reference dry matter.

Colour measurements

Colour measurements were performed on dried wood powder (<100 μ m) to minimise wood structural effects. The reflection spectrum was taken from a 12 mm measuring spot in the 400–700 nm region with a Phyma Codec 400 Vis spectrometer. The recommended CIE (Commission Internationale de lEclarirage) color parameters L* (lightness), a* [along the X axis red (+) to green (-)] and b* [along the Y axis yellow (+) to blue (-)] were calculated (Hunt 1995) and an average value of three measurements per sample was used for further analysis.

Chemical analysis

About 3 g air-dried wood meal (100–200 μ m particle size) was extracted using the fex IKA 200 solid extractor. Extractions were carried out with acetone (Carl Roth, 5025.2) for 6 h followed by another 6-h hot-water extraction. Extractive contents were determined gravimetrically according to TAPPI T204 om-88 (% based on dry wood) and water contents according to TAPPI T 264 om-88/8.2. From acetone extractives (ACE) and hot-water extractives (HWE) content the total amount of extractives (TOT) was calculated. The phenol content was determined in the acetone and the hot-water extracts by means of a modified Folin-Denis assay (Swain and Hillis 1959). The flavonoid taxifolin (3, 3', 4', 5,7-pentahydroxyflavanone) was used as a standard (Sigma Aldrich, T4512). Analyses of 100 trees were carried out with four replications on a LKB Biochrom 4060 UV-VIS spectrophotometer and the mean calculated. The amount of phenols in the ACE and HWE were summarized as the total amount of phenolics (PHE). PHE of the remaining samples was estimated by means of FT-NIR models, as shown in Gierlinger et al. (2002c).

Wood decay tests

Wood decay test were performed according to European Standard EN113 and EN350. A total of 4,688 larch samples and reference samples of *Pinus sylvestris* sapwood were tested. For each tree, 8 samples were inoculated with *Poria* (= *Postia*) placenta (Fr.) Cooke (strain FPRL280) and another 8 samples with *Coniophora puteana* (Schum.: Fr.) Karst. (strain FPRL11E). After 16 weeks the mycelium was removed from the samples prior to drying at 103°C to weight constancy. The mass loss was calculated and divided by the mass loss of the pine reference, resulting in a ratio called "x-value" as suggested in EN 350-1. Data were analysed using average values of the 8 *Poria* and 8 *Coniophora* samples.

Data analysis

The SPSS 10.0.5 software package was used for statistical analysis. Pearson correlations were employed and due to correlations between the extractive parameters themselves and between extractive contents and wood decay, a partial correlation analysis was also performed. The Partial Correlations procedure computes partial correlation coefficients that describe the linear relationship between two variables while controlling for the effects of one or more additional variables. The one-way ANOVA (analysis of variance) procedure was used to test the hypothesis that the means of the investigated groups (age groups, provenances) are equal. Additionally the Scheffé-test (at α =0.05) was applied to show

Table 2 Homogenous subsets of the colour-values $L^*a^*b^*$ applying the Scheffé-test (subsets for $\alpha=0.05$) (*L**luminosity, *a** red/green axis, *b** yellow/blue axis). A description of the samples and

which group means differ. UNSCRAMBLER software package (Version 7.6, CAMO ASA) was used to calculate partial least squares (PLS) regression models to predict the variation in wood decay resistance and phenolics by the colour parameters.

Results

A one-way ANOVA revealed significant differences in the L*a*b* values between species, provenances and sites as well as between the young trees from plantations and the old trees from natural stands (Scheffé-test in Table 2). Colour values of the trees from the same provenances grown on different sites (Ruda from D, F, B and Zabreh from F, B) were close together, whereas between trees of the same site but of different origin or species significant differences were observed (Table 2). The a*-value (describing the reddishness of the samples) showed that Japanese larch (Ina-F) and also the hybrids had a significant redder hue than the young European larch trees (Table 2, Fig. 1). Moreover, the old trees from

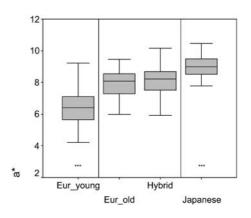


Fig. 1 Differences in the colour values a* (red hue) between European (*Eur_young*), Japanese and Hybrid larch trees from plantations and old European larch trees from natural stands (*Eur_old*) (*** differences are significant in the Scheffé-test at α =0.05)

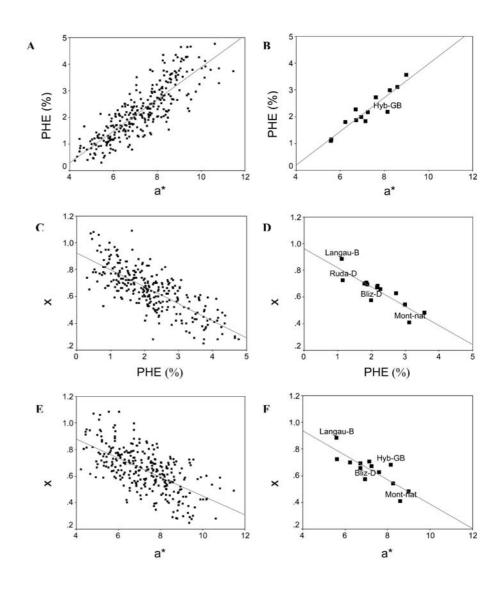
sites is given in Table 1. (Hyb Hybrid, Mont Montgenevre, Bliz Blizyn, Zabr Zabreh, Lang Langau)

L*						a*						b*			
Hyb-F	73.41					Lang-B	5.58					Lang-B	23.35		
Mont-nat	73.67					Ruda-D	5.60					Ruda-D	24.07 24.07		
Mont-F	75.11	75.11				Ruda-B	6.23	6.23				Ruda-F	24.14 24.14		
Bliz-D		75.83	75.83			Ruda-F	6.70	6.70				Ruda-B	24.39 24.39	24.39	
Ina-F		75.88	75.88			Zabr-B	6.72	6.72				Mont-F	24.68	24.68	
Hyb-GB		75.95	75.95			Bliz-D	6.94	6.94	6.94			Zabr-B	24.89	24.89	
Zabr-F		76.03	76.03			Zabr-F		7.14	7.14			Lang-nat	24.93	24.93	
Lang-nat		76.78	76.78	76.78		Mont-F		7.25	7.25	7.25		Ina-F	25.24	25.24	25.24
Zabr-B		77.20	77.20	77.20	77.20	Lang-nat		7.60	7.60	7.60	7.60	Bliz-D		25.49	25.49
Ruda-D			77.47	77.47	77.47	Hyb-GB			8.13	8.13	8.13	Zabr-F		25.61	25.61
Ruda-B				78.38	78.38	Hyb-F			8.25	8.25	8.25	Mont-nat			26.17
Ruda-F				78.45	78.45	Mont-nat				8.59	8.59	Hyb-GB			26.23
Lang-B					79.29	Ina-F					8.99	Hyb-F			26.27
Signifi-	0.347	0.075	0.429	0.380	0.069	Signifi-	0.064	0.060	0.098	0.075	0.053	Signifi-	0.230 0.086	0.055	0.239
cance						cance						cance			

Table 3 Pearson and partial correlation coefficients for the color values L^* (luminosity), a^* (red/green axis), b^* (yellow/ blue axis), extractive contents and the average *x* -value from wood decay tests. Correlations were performed using tree values and averages of the 13 investigated groups (origin-site, Table 1) (coefficients are significant at P > 5%, 2-tailed)

Fig. 2A–F Relationships between red hue (*a**) and amount of phenolics (*PHE*) (**A**, **B**), between PHE and x (relative brown-rot decay resistance) (**C**, **D**) and between a* and x (**E**, **F**). On the left side 293 individual tree values are plotted and on the right side samples were averaged according origin and site (13 groups, see Table 1)

	Pearson (trees, $n = 293$)			Pearson	(origin, n	=13)	Partial (trees, $n = 293$)		
	L*	a*	b*	L*	a*	b*	L*	a*	b*
ACE	-0.30	0.66	0.30	n.s	0.76	n.s	n.s	n.s	n.s
HWE	-0.34	0.44	0.21	-0.63	n.s	n.s	n.s	n.s	n.s
TOT	-0.34	0.50	0.24	-0.64	0.60	n.s	n.s	n.s	n.s
PHE	-0.50	0.84	0.45	-0.66	0.93	0.63	-0.33	0.64	0.29
Х	0.44	-0.63	-0.37	0.76	-0.82	-0.70	n.s	n.s	n.s



natural European larch stands (Mont-nat, Lang-nat) had higher a*-values than the young trees of the same provenances grown on plantations (Lang-B, Mont-F) (Table 2, Fig. 1). The parameter b* corresponds to the blue to yellow axis and was found to be highest in the heartwood of the hybrids (Table 2). The wood from Ruda and Langau-B had the greatest lightness L* and the lowest a* and b* values (Table 2).

Correlation coefficients between the colour coordinates, extractive contents and the relative decay resistance

(x-values) are listed in Table 3. Significant Pearson correlations were observed throughout using 293 individual tree values (Table 3A). From the three colour variables a* showed the highest correlations with all parameters, ranging from 0.44 with HWE to 0.84 with PHE (Table 3A). Correlations based on average values of the 13 investigated groups, showed higher coefficients, up to 0.93 between phenols and a* (Table 3B). The strong relationship, the redder (a*) the heartwood the more phenolics, is illustrated with all individual samples as well

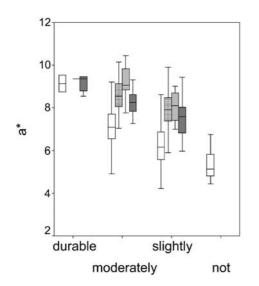


Fig. 3 The observed a*-values (red hue) of the samples grouped according to the estimated *x*-values in natural durability classes (EN350-1) (*durable* class2: *n*=8, *moderately durable* class3: *n*=102, *slightly durable* class4: *n*=164, *not durable* class5: *n*=17). (*Clear boxes* European larch young, *Cross hatched* European larch old, *light* grey Hybrid larch, *dark* grey Japanese larch)

as with group averages in Fig. 2A, B. Colour differences between origins and sites are associated with differences in the amount of phenolics. In Fig. 2C, D the strong negative correlation between relative wood decay resistance (x) and the amount of phenolics is shown. Finally in Fig. 2E, F it is shown that the redder the heartwood (a^*), the smaller is the relative decay resistance (x), which means longer durability in outdoor exposure.

It was interesting to observe that in the partial correlations most significant coefficients vanished with exception of the strong correlation between a^* and the phenolics (PHE, Table 3C). The strong relationship between wood decay (*x*) and a^* (r = -0.63) disappeared since both parameters are linked with the phenols in heartwood of larch (Fig. 2A–D). Summing up, the amount of phenols turned out to be strongly correlated with the reddishness (a^*) of larch heartwood.

The sample set was classified into durability groups based on the calculated x-values according to EN350-1 and significant differences between the a*-values of the four groups were found (Scheffé-test at α =0.05). The mean value of a* increased from 5.4 in the trees classified as not durable, to 6.8 in the slightly durable class, to 8.1 in the moderately durable class and up to 9.3 in the trees classified as durable. Figure 3 demonstrates the abundance of young European larch plantation trees in all 4 classes and the increase in colour within this species with higher durability. Within the classes moderately and slightly durable all four investigated groups were found with considerable differences in reddishness (a*) (Fig. 3).

Finally partial least squares (PLS) regression models were calculated to predict x -values (relative decay resistance) and the amount of phenolic substances (as an indicator of decay resistance) with the three colour coordinates L*, a* and b*. The amount of phenolics was predicted with a root mean square error of cross validation (RMSECV) of 0.54% (range 0.3-4.7%, the relative decay resistance (*x*) with a RMSECV of 0.126 (range 0.18-1.09).

Discussion

As expected colour of larch heartwood was very variable, significant differences were found between young and old trees and the three investigated species. We have a poor understanding of the influence of genetic and environmental factors in controlling wood colour and associated properties of extractives content and decay resistance. Wood colour may vary greatly within a given species due to different environmental conditions and silvicultural treatment (Nelson et al. 1969; Sullivan 1967; Wilkins and Stamp 1990). Mosedale et al. (1996) found that the greatest differences in most colour parameters of European oak occurred between sites rather than between species, although they reported indicators of genetic control for oak wood colour. For black walnut heartwood colour, a genetic control was found to be weak or nonexistent (Rink 1987). For wild cherry, a large family variation (nearly twice that of individuals within family variation) was observed especially for the a* parameter together with high levels of heritabilities at the family level (Janin 1996). Nelson et al. (1969) suggested that soil properties are associated with wood colour of walnut, independent from effects with diameter-growth rate and tree age. In our study, greater differences were observed between provenances on the same site rather than for given provenances on different plantation sites (Table 2). This suggests that origins (genetics) had a stronger effect on the colour of larch heartwood than the growth site. Significant differences were also observed among species of larch: Japanese larch and hybrids were found to have a significantly redder hue than European larch, and hybrids had high b*-values (yellow). Additionally, an effect of age and growth rate on the heartwood colour was observed, as the slowly grown mature trees from native sites showed higher a* and b*-values, compared to the young rapidly grown plantation trees of the same provenance.

We expected that wood colour would be related with extractives content, and our data support this hypothesis. The a*-coordinate turned out to be strongly correlated with phenolics. Such relationships were found for various other species, e.g. walnut, Douglas fir, oak (Klumpers et al. 1994; Burtin et al. 1998; Dellus et al. 1997a, 1997b). The major component (about 80%) of extractable larch phenolics comprises the colourless dihydroquercetin (taxifolin) (Sasaya 1987; Babkin et al. 2001), which may act as the precursor of chromophores (Laver and Arvey 1996; Dellus et al. 1997a). Dellus et al. (1997a) found in experiments on colour of Douglas fir, which belongs together with larch as the plant material having the highest dihydroquercetin content (1–4% w/w) (Gard-

ner and Barton 1960), that the increase of the red hue with the age of the heartwood is linked with a decrease of dihydroquercetin. A model experiment suggests that the poorly extractible pigments of red-orange heartwood are formed by the enzymic reduction of dihydroquercetin, resulting in unstable leucocyanidin, which auto-oxidizes spontaneously to polymeric pigments (Dellus et al. 1997a).

A correlation was anticipated between a* and decay resistance, because of the high correlation between phenols and a* and phenols and decay resistance. Results supported this hypothesis and partial correlations confirmed that the relationship between colour and decay resistance is indirect, based on the influence of extractives on both. The influence of phenolics on wood decay resistance was also demonstrated quite recently for pine heartwood (Harju et al. 2003). Heritability of extractive contents has been reported as high, suggesting that chemical composition could be altered through tree breeding (Fries et al. 2000; Ericsson et al. 2001). We found that colour measurements on wood powder were a good indicator of phenolics and may therefore be useful in breeding for higher phenolic contents and higher decay resistance.

Classification in durability classes (Fig. 3) confirmed the results of correlation analysis, that more reddish larch heartwood (high a*-value) is more durable. But the differences in reddishness (a*) within class 3 (moderately durable) and class 2 (slightly durable) between the young and old trees and different larch species, point to additional effects on decay resistance. The Hybrid larches were found within the moderately and slightly durable classes with relatively high a*-values, compared to European and Japanese larches. Perhaps wider growth rings due to rapid growth affect decay resistance as well as phenolics. In future studies the effect of wood structure on decay resistance and on colour measurements taken from wood surfaces should be explored.

Compared to the prediction of phenolics and natural durability by Near Infrared spectroscopy (NIR) (Gierlinger et al. 2002a, 2002c), the accuracy of the models based on the colour variables was poor. The root mean square error of cross validation was doubled to 0.54% (range 0.3-4.7%) for the models predicting the phenolic content with the colour coordinates $(a^*, b^* \text{ and } L^*)$, compared to 0.21% in the NIR-model (Gierlinger et al. 2002c). Nevertheless, these first results for the prediction of phenolic content and wood decay resistance based on the colour parameters are encouraging. Prediction might be improved through multivariate calibration models based on the whole visible spectra. A further improvement should be achieved for prediction of decay resistance by using VIS-spectra of wood surfaces, as natural durability is also influenced by wood structure.

The amount of phenolics has a great influence on decay resistance of larch heartwood. The red hue (a*-value) allows the rapid prediction of the amount of phenolic substances, for example from ground increment cores. Therefore, in breeding programmes tree selection for reddishness (a*) could result in more durable wood due to higher phenolics content. To classify wood for exterior timber utilization further research on colour measurements of larch wood surfaces is needed, leading to selection of potentially durable trees during wood processing.

Acknowledgements The research was funded by the EU-project "Towards a European Larch Wood Chain (FAIR 98-3354)" and the research project "The causes of natural durability in larch" (P15903, Austrian Science Fund). We are grateful to the Institute of Wood Science and Technology (Prof. A. Teischinger) for enabling the wood colour measurements and the use of the Unscrambler software.

References

- Babkin VA, Ostroukhova LA, Malkov YA, Babkin DV, Onuchina NA, Ivanova SZ (2001) Isolation of biologically active compounds from larch wood. In: Proceedings of the 11th ISWPC, International Symposium on Wood and Pulping Chemistry, Nice, pp 119–122
- Bamber RK (1976) Heartwood, its function and formation. Wood Sci Technol 10:1–8
- Burtin P, Jay-Allemand C, Charpentier J-P, Janin G (1998) Natural wood colouring process in *Juglans* sp. (*J. nigra, J. regia* and hybrid *J. nigra*) depends on native phenolic compounds accumulated in the transition zone between sapwood and heartwood. Trees 12:258–264
- Celimene C, Micales J, Ferge L, Young R (1999) Efficacy of pinosylvins against white rot and brown rot fungi. Holzforschung 53:491–497
- Coté WA, Day AC, Simson BW (1966) Studies on larch arabinogalactan. 1. The distribution of arabionogalactan in larch wood. Holzforschung 20:178–192
- DeBell JD, Morrell JJ, Gartner B (1997) Tropolone content of increment cores as an indicator of decay resistance in western red cedar. Wood Fiber Sci 29:364–369
- Dellus V, Scalbert A, Janin G (1997a) Polyphenols and colour of Fir heartwoood. Holzforschung 51:291–295
- Dellus V, Scalbert A, Menard C, Michot V, Penhoat LM (1997b) Douglas-fir polyphenols and heartwoood formation. Phytochemistry 45:1573–1578
- Dix B, Roffael E (1994) Extraktstoffgehalt von Lärchensplint- und kernholz. Holz Roh Werkst 52:336
- Eaton RA, Hale MDC (1993) Natural durability In: Hall C (eds) Wood: decay, pests and protection, vol 1. Chapman & Hall, London, pp 311–318
- Ericsson T, Fries A, Gref R (2001) Genetic correlations of heartwood extractives in *Pinus sylvestris* progeny tests. For Genet 8:73–79
- Fries A, Ericsson T, Gref R (2000) High heritability of wood extractives in *Pinus sylvestris* progeny tests. Can J For Res 30:1707–1713
- Gardner JAF, Barton GM (1960) Dihydroquercetin in Douglas-fir and Western larch. For Prod J 10:171–173
- Gierlinger N, Jacques D, Marchal M, Wimmer R, Schwanninger M, Pâques LE (2002a) Heartwood extractives and durability of larch—relationships and their prediction by FT-NIR spectroscopy. In: Proceedings of improvement of larch (*Larix* sp.) for

better growth, stem form and wood quality, Gap—Auvergne & Limousin. INRA, Olivet, pp 414–421

- Gierlinger N, Rosner S, Gindl W, Grabner M, Wimmer R, Schwanninger M, Pâques LE (2002b) Wood anatomical and chemical characteristics of different larch wood resources in Europe. In: Proceedings of improvement of larch (*Larix* sp.) for better growth, stem form and wood quality, Gap—Auvergne & Limousin. INRA, Olivet, pp 388–395
- Gierlinger N, Schwanninger M, Hinterstoisser B, Wimmer R (2002c) Rapid determination of heartwood extractives in *Larix* sp. by means of FT-NIR. J Near Infrared Spectrosc 10:203–214
- Harju AM, Venäläinen M, Anttonen S, Viitanen H, Kainulainen P, Saranpää P, Vapaavuori E (2003) Chemical factors affecting the brown-rot decay resistance of Scots pine heartwood. Trees: 17:263–268
- Hawley LF, Fleck LC, Richards CA (1924) The relation between natural durability and chemical composition in wood. Ind Eng Chem 16:699–706
- Hiller CH, Freese F, Smith DM (1972) Relationships in black walnut heartwood between colour and other physical and anatomical characteristics. Wood Fiber 4:38–42
- Hillis WE (1971) Distribution, properties and formation of some wood extractives. Wood Sci Technol 5:272–289
- Hillis WE (1987) Heartwood and tree exudates. Springer, Berlin Heidelberg New York
- Hon DN-S, Minemura N (2001) Color and discoloration In: Hon DN-S, Shiraishi N (eds) Wood and cellulosic chemistry. Marcel Dekker, New York, pp 385–441
- Hunt RWG (1995) Measuring color. Ellis Horwood series in applied science and industrial technology. Ellis Horwood, Chichester
- Jacques D, Curnel Y, Jourez B, Pâques LE (2002) Among and within provenance variability of decay resistance of larch wood to fungi. In: Proceedings of improvement of larch (*Larix* sp.) for better growth, stem form and wood quality, Gap—Auvergne & Limousin. INRA, Olivet, pp 405–413
- Janin G (1996) Impact de la culture d'arbres à large espacement sur la qualité du bois. In: 4th year annual report, Alternative agricultural land-use with fast growing trees. EU-AIR-CT92– 0134. EU, Brussels
- Kleist G, Schmitt U (1999) Evidence of accessory compounds in vessel walls of Sapelli heartwood (*Entandropphragma cylindricum*) obtained by transmission electron microscopy. Holz Roh Werkst 57:93–95
- Klumpers J, Scalbert A, Janin G (1994) Ellagitannins in European oak wood: polymerization during wood ageing. Phytochemistry 36:1249–1252
- Knuchel (1954) Das Holz. H.R. Sauerländer, Aarau
- Laver ML, Arvey SW (1996) Chemical brown staining of Douglasfir wood: light and oxygen susceptibility of extractives. For Prod J 46:96–101
- Morrell JJ, Freitag CM (1995) Durability of Dahurian larch. For Prod J 45:77–78
- Mosedale JR, Charrier B, Janin G (1996) Genetic control of wood colour, density and heartwood ellagitannin concentration in European oak (*Quercus petraea* and *Q. robur*). Forestry 69:111–124

- Nelson ND, Heather WA (1972) Wood color, basic density, and decay resistance in heartwood of fast-grown *Eucalyptus grandis* Hill ex Maiden. Holzforschung 26:54–60
- Nelson ND, Maeglin RR, Wahlgren HE (1969) Relationship of black walnut wood color to soil properties and site. Wood Fiber 1:29–37
- Nilsson T (1997) Natural durability of larch heartwood against decay. IRG Doc. No: IRG/WP 97–10201. The International Research Group on Wood Preservation, Stockholm
- Rink G (1987) Heartwood color and quantity variation in a young black walnut progeny test. Wood Fiber Sci 19:93–100
- Rudman P (1963) The causes of natural durability in timber. XI. Some tests on the fungi toxicity of wood extractives and related compounds. Holzforschung 17:54–57
- Sasaya T (1987) Distribution and accumulation of extractives in tree trunk. II. Phenolics in the stem of *Larix leptolepis* Gord. Coll Exp For Hokkaido Univ 44:1417–1434
- Scheffer TC, Cowling EB (1966) Natural resistance to microbial deterioration. Annu Rev Phytopathol 4:147–170
- Schober R (1985) Neue Ergebnisse des II. Internationalen Lärchenprovenienzversuches von 1958/59 nach Aufnahmen von Teilversuchen in 11 europäischen Ländern und den U.S.A. J.D. Sauerländer, Göttingen
- Schultz TP, Nicholas DD (2000) Naturally durable heartwood: evidence for a proposed dual defensive function of the extractives. Phytochemistry 54:47–52
- Schultz TP, Hubbard TF, Fisher TH, Nicholas DD (1990) Role of stilbenes in the natural durability of wood: fungicidal structure-activity relationships. Phytochemistry 29:1501–1507

Schultz TP, Harms WB, Fisher TH, McMurtrey KD, Minn J, Nicholas DD (1995) Durability of angiosperm heartwood: the importance of extractives. Holzforschung 49:29–34

Simak M (1957) The Slovak larch. J R Scott For Soc 15:130–142 Srinisvan U, Ung T, Taylor A, Cooper PA (1999) Natural durability

- and waterborne treatability of Tamarack. For Prod J 49:82–87
- Sullivan JD (1967) Color characterization of wood: color parameters of individual species. For Prod J 17:25–29
- Swain T, Hillis WE (1959) The phenolic constituents of *Prunus domestica*. I. The quantitative analysis of phenolic constituents. J Sci Food Agric 10:63–68
- Viitanen H, Paajanen L, Saranpää P, Viitaniemi P (1997) Durability of larch (*Larix* spp.) wood against brown-rot fungi. IRG Doc. No: IRG/WP 97–10228. The International Research Group on Wood Preservation, Stockholm
- Wilcox WW, Piirto DD (1976) Decay resistance in redwood (*Sequoia sempervirens*) heartwood as related to color and extractives. Wood Fiber Sci 7:240–245
- Wilkins AP, Stamp CM (1990) Relationship between wood colour, silvicultural treatment and rate of growth in *Eucalyptus grandis* Hill (Maiden). Wood Sci Technol 24:297–304
- Windeisen E, Wegener G, Lesnino G, Schumacher P (2002) Investigation of the correlation between extractives content and natural durability in 20 cultivated larch trees. Holz Roh Werkst 60:373–374